

Dahegaon, Kalmeshwar Road, Nagpur – 441501. Phone No. 07118-661400

# Department of Electronics & Telecommunication Engineering Session 2018-19 Result Analysis

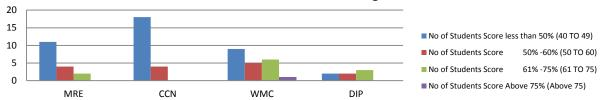
## Semester - VIII th sem

Sr. No.	Student Name	MRE	CCN	WMC	DIP	CVD	Result Pass/Fail	No. of Subjects failed in
1	AKSHATA GOOTMARE	63	42	60	57	57	PASS	0
2	BHAGYASRI SAKHARKAR	19	19	19	20	19	FAIL	5
3	DIPTI SHENDE	54	48	51	57	60	PASS	0
4	DIPIKA DADHEY	60	51	75	48	55	PASS	0
5	AISHVARYA RANGARI	40	41	60	44	45	PASS	0
6	HARSHALI JIVTODE	53	50	49	55	51	PASS	0
7	KARISMA GONOULE	54	44	40	41	40	PASS	0
8	KOMAL AMBASKAR	46	22	49	48	54	FAIL	1
9	SHITIJA CHAVAN	36	29	37	41	41	FAIL	3
10	LINA BAJIRAO	57	53	77	61	65	PASS	0
11	NAMRATA GHAGRE	28	41	34	51	61	FAIL	2
12	NEHA NARNAWARE	41	41	54	42	47	PASS	0
13	NILU KANOGIA	28	26	42	48	49	FAIL	2
14	NISHA TOPLE	70	57	72	67	74	PASS	0
15	PANHKURI BOKDE	66	60	68	57	63	PASS	0
16	PAYAL DHONGADI	31	40	51	51	55	FAIL	1
17	PRAJAKTA NINAWE	60	54	54	57	70	PASS	0
18	PRANALI MEHER	51	44	50	47	74	PASS	0
19	PRIYANKA LONGADGE	41	43	49	48	59	PASS	0
20	RAKSHITA KAMBALE	41	49	52	47	60	PASS	0
21	RUPALI SONEKAR	40	40	47	55	43	PASS	0
22	SHITAL GORLE	48	43	58	54	55	PASS	0

23	SHRUTI FALE	55	53	71	52	66	PASS	0
24	SRUTI RAUT	41	57	63	44	51	PASS	0
25	SURBHI DHAWARE	42	42	59	40	51	PASS	0
26	YAMINI DHOMNE	52	51	70	65	68	PASS	0
27	AKASH BADNAG	43	43	40	43	49	PASS	0
28	AKSHAY WAGHMARE	39	42	41	29	45	FAIL	2
29	KUWAR SHARMA	58	45	52	40	63	PASS	0
30	LANKESH GEDAM	40	48	56	43	65	PASS	0
31	NEERAJ CHOUDHARI	59	40	56	50	59	PASS	0
32	RAHAV DAPKE	51	51	46	41	56	PASS	0
33	RUBHIKA KEDARE	32	42	17	46	17	FAIL	3
							TOTAL	
	No. of students due appeared	33	33	33	33	33	33	
	No. of students Passed	26	29	29	31	31	25	
	No. of students Failed	7	4	4	2	2	8	
	Result %	78.8%	87.9%	87.9%	93.9%	93.9%	75.8%	

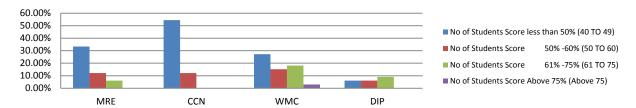
	MRE	CCN	WMC	DIP	CVD
No of Students Score less than 50% (40 TO 49)	11	18	9	2	8
No of Students Score 50% - 60% (50 TO 60)	4	4	5	2	12
No of Students Score 61% - 75% (61 TO 75)	2	0	6	3	10
No of Students Score Above 75% (Above 75)	0	0	1	0	0

#### **Number of students Vs Percentage Score**



	MRE	CCN	WMC	DIP	CVD
No of Students Score less than 50% (40 TO 49)	33.33%	54.55%	27.27%	6.06%	24.24%
No of Students Score 50% - 60% (50 TO 60)	12.12%	12.12%	15.15%	6.06%	36.36%
No of Students Score 61% - 75% (61 TO 75)	6.06%	0.00%	18.18%	9.09%	30.30%
No of Students Score Above 75% (Above 75)	0.00%	0.00%	3.03%	0.00%	0.00%

# Subject wise percentage of students per percentage score band



Criteria	MRE	CCN	WMC	DIP	CVD
No of student failed by 1 Mark	1	0	0	0	0
No of student failed by 2 Mark	0	0	0	0	0
No of student failed by 3 Mark	0	0	1	0	0
No of student failed by 4 Mark	1	0	0	0	0
No of student failed by 5 Mark	0	0	0	0	0

S.No.	Name of the Subject	Name of the Teachers	
1	MRE	Prof. Vrushali Ailawar	
2	CCN	Prof. Mangesh Kakde	
3	WMC	Prof. Deepak Deshpande	
4	DIP	Prof. Abhay Satmohankar	
5	CVD	Prof. Amar Banmare	

Class Teacher I/C Result Analysis HOD (ETC)



# Dahegaon, Kalmeshwar Road, Naguur - 441501. Phone No. 07118-661400 Department of Electronics & Telecommunication Engineering Session 2019-20 Result Analysis

		Sei	nester -	- VIII t	h sem			
Sr. No.	Student Name	MRE	CCN	WMC	DIP	CVD	Result Pass/Fail	No. of Subjects failed in
1	ANKITA SUNIL RANGARI	63	42	60	57	57	PASS	0
2	DAMINI RAJESH DOIFODE	45	46	49	41	43	PASS	0
3	DIVYA DATTA DHOTE	54	48	51	57	60	PASS	0
4	KALYANI D. CHOUDHARY	60	51	75	48	55	PASS	0
5	KIRAN UMAKANT WANJARI	40	41	60	44	45	PASS	0
6	MRUDUL KAILASH MOTGHARE	53	50	49	55	51	PASS	0
7	NEHA HRUDAY PARATE	54	44	40	41	40	PASS	0
8	ROHINI VIJAY TURKAR	46	42	49	48	54	PASS	0
9	SAMRUDHI BHASKAR RANDIVE	44	43	45	41	41	PASS	0
10	SIMPAL RAJENDRA VAIRAGADE	57	53	77	61	65	PASS	0
11	SNEHA KAILASH TANDEKAR	42	41	43	51	61	PASS	0
12	SUPRIYA P. KUMBHARE	41	41	54	42	47	PASS	0
13	ABHISHEK M. SHAMBHARKAR	42	43	42	48	49	FAIL	2
14	AKSHAY R. WANKHEDE	70	57	72	67	74	PASS	0
15	AMIT PRAMOD PANCHAM	66	60	68	57	63	PASS	0
16	DUSHYANT C. SAHARE	42	40	51	51	55	pass	0
17	NEHAL MANOJ KALBANDE	60	54	54	57	70	PASS	0
18	NIHAL O. KOTHEKAR	51	44	50	47	74	PASS	0
19	NIKHIL ARVIND POTDAR	41	43	49	48	59	PASS	0
20	PRAJWAL NAWYUG KAMDI	41	49	52	47	60	PASS	0
21	SHADAB KHAN	40	40	47	55	43	PASS	0
22	SUDHIR H. KAWATGHARE	48	43	58	54	55	PASS	0
23	VAIBHAV L. UMREDKAR	55	53	71	52	66	PASS	0
24	VIKAS B. PORGADE	41	57	63	44	51	PASS	0
							TOTAL	
	No. of students due appeared	24	24	24	24	24	24	
	No. of students Passed	24	24	24	24	24	24	
	No. of students Failed	0	0	0	0	0	0	
	Result %	100.0%	100.0%	100.0%	100.0%	100.0%	100.0%	

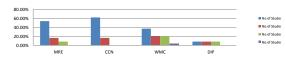
	MRE	CCN	WMC	DIP	CVD
No of Students Score less than 50% (40 TO 49)	13	15	9	2	7
No of Students Score 50% - 60% (50 TO 60)	4	4	5	2	9
No of Students Score 61% - 75% (61 TO 75)	2	0	5	2	7
No of Students Score Above 75% (Above 75)	0	0	1	0	0

# Number of students Vs Percentage Score

■ No of Students Score
■ No of Students Score
■ No of Students Score
■ No of Students Score

	MRE	CCN	WMC	DIP	CVD
No of Students Score less than 50% (40 TO 49)	54.17%	62.50%	37.50%	8.33%	29.17%
No of Students Score 50% - 60% (50 TO 60)	16.67%	16.67%	20.83%	8.33%	37.50%
No of Students Score 61% - 75% (61 TO 75)	8.33%	0.00%	20.83%	8.33%	29.17%
No of Students Score Above 75% (Above 75)	0.00%	0.00%	4.17%	0.00%	0.00%

#### Subject wise percentage of students per percentage score band



Criteria	MRE	CCN	WMC	DIP	CVD
No of student failed by 1 Mark	0	0	0	0	0
No of student failed by 2 Mark	0	0	0	0	0
No of student failed by 3 Mark	0	0	0	0	0
No of student failed by 4 Mark	0	0	0	0	0
No of student failed by 5 Mark	0	0	0	0	0

S.No.	Name of the Subject	Name of the Teachers	



## Dahegaon, Kalmeshwar Road, Nagpur - 441501. Phone No. 07118-661400 Department of Electronics & Telecommunication Engineering Session 2020-21 Result Analysis

#### Semester - VIII th sem

			nester		ii seiii			
Sr. No.	Student Name	MRE	CCN	WMC	DIP	CVD	Result Pass/Fail	No. of Subjects failed in
1	ABHIJEET SUDHAKAR SHENDE	79	86	77	75	81	PASS	0
2	AJAY DILIP MANDHARE	80	90	88	88	95	PASS	0
3	GAYATRI RAMDAS KAWARE	77	96	92	75	87	PASS	0
4	JAYANT PRAMOD INGLE	90	78	79	94	88	PASS	0
5	MAHESH LOMESH MESHRAM	85	91	88	85	95	PASS	0
6	NAYAN SHANTARAM KOMTE	92	96	89	84	95	PASS	0
7	NIKHIL RAMCHANDRA TONGE	89	95	83	81	90	PASS	0
8	NIKKIKESH DILIP SONWANE	93	88	87	76	91	PASS	0
9	PANKAJ MAROTI GAYAKWAD	90	95	89	83	89	PASS	0
10	PRADHNYA ANANT KHACHANE	75	90	83	79	88	PASS	0
11	PRAJAKTA SUBHASH WAGHAMARE	88	89	84	83	97	PASS	0
12	PRANAY GOPAL KOLHE	82	94	78	75	84	PASS	0
13	PRASHIK PITAMBAR UNDIRWADE	93	95	89	89	100	pass	0
14	RITIK RAVI ROKADE	90	96	85	86	94	PASS	0
15	SAJAT DILBARHUSEN SHEIKH	83	92	85	79	91	PASS	0
16	SANJAY DIPAK BISEN	85	84	87	84	95	PASS	0
17	SAURABH P WANKHEDE	89	86	81	87	91	PASS	0
18	SHARVARI BHUSHAN SAHARE	89	91	85	80	94	PASS	0
19	SHILA ASHOK DEOTALE	84	90	74	83	72	PASS	0
20	SHUBHAM ZEBIRAM SAHARE	90	89	74	73	72	PASS	0
21	SURENDRAKUMAR BHIMRAO CHAKRE	96	93	93	81	95	PASS	0
22	YASHWANT GYANIRAM JAMBHULKAR	79	63	74	75	81	PASS	0
23	AKSHAY ARVIND SAH	77	70	73	79	93	PASS	0
							TOTAL	

	MRE	CCN	WMC	DIP	CVD
No of Students Score less than 50% (40 TO 49)	0	0	0	0	0
No of Students Score 50% - 60% (50 TO 60)	0	0	0	0	0
No of Students Score 61% - 75% (61 TO 75)	0	1	4	1	2
No of Students Score Above 75% (Above 75)	21	20	18	18	20

23 23 23

100.0% 100.0% 100.0%

0 0

23 23 23 23

0

No. of students due appeared

No. of students Passed

Result %

#### Number of students Vs Percentage Score

100.0%

23

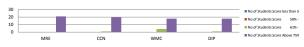
23 0

100.0%

23 23


0

100.0%



	MRE	CCN	WMC	DIP	CVD
No of Students Score less than 50% (40 TO 49)	0.00%	0.00%	0.00%	0.00%	0.00%
No of Students Score 50% - 60% (50 TO 60)	0.00%	0.00%	0.00%	0.00%	0.00%
No of Students Score 61% - 75% (61 TO 75)	0.00%	4.35%	17.39%	4.35%	8.70%
No of Students Score Above 75% (Above 75)	91.30%	86.96%	78.26%	78.26%	86.96%

#### Subject wise percentage of students per percentage score band



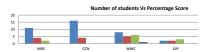
Criteria	MRE	CCN	WMC	DIP	CVD
No of student failed by 1 Mark	0	0	0	0	0
No of student failed by 2 Mark	0	0	0	0	0
No of student failed by 3 Mark	0	0	0	0	0
No of student failed by 4 Mark	0	0	0	0	0
No of student failed by 5 Mark	0	0	0	0	0

S.No.	Name of the Subject	Name of the Teachers	

# GURU NANAK INSTITUTE OF ENGINEERING & TECHNOLOGY Dalegam, Kalmenbuar Boad, Naguur - 441501. Phone No. 07118-661400 Department of Electronics & Telecommunication Engineering Session 2021-22 Result Analysis Semester – VIII th sem

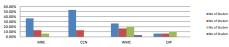
Semester – VIII th sem										
Sr. No.	Student Name	MRE	CCN	WMC	DIP	CVD	Result Pass/Fail	No. of Subjects failed in		
1	Anchal Bageshwar	63	42	60	57	57	PASS	0		
2	Ankita Tiwari	19	19	19	20	19	FAIL	4		
3	Divya Tahalramani	54	48	51	57	60	PASS	0		
4	Gayatri Mahalle	60	51	75	48	55	PASS	0		
5	Neha Somkuwar	40	41	60	44	45	PASS	0		
6	Papiha Ajmire	53	50	49	55	51	PASS	3		
7	Pragati Dahat	54	44	40	41	40	PASS	0		
8	Prajakta Band	46	22	49	48	54	FAIL	1		
9	Ruchita Dhengre	36	29	37	41	41	FAIL	3		
10	Shivani Janbandhu	57	53	77	61	65	PASS	0		
11	Shradha Khobragade	28	41	34	51	61	FAIL	2		
12	Sneha Walde	41	41	54	42	47	PASS	0		
13	Vrushali Meshram	28	26	42	48	49	FAIL	2		
14	Ajay Chaudhari	70	57	72	67	74	PASS	0		
15	Akshay Deshmukh	66	60	68	57	63	PASS	0		
16	Anshu Sharma	31	40	51	51	55	FAIL	1		
17	Anurag Nagdawane	60	54	54	57	70	PASS	0		
18	Himanshu Nimje	51	44	50	47	74	PASS	0		
19	Mohd Afroz	41	43	49	48	59	PASS	0		
20		41	49	52	47	60	PASS	0		
21	Nitin Bute	40	40	47	55	43	PASS	0		
22	Ojas Meshram	48	43	58	54	55	PASS	0		
23	Praful Churad  Rahul Meshram	55	53	71	52	66	PASS	0		
24		41	57	63	44	51	PASS	0		
25	Rahul Yadav	42	42	59	40	51	PASS	0		
26	Rohit Bobade	52	51	70	65	68	PASS	0		
27	Rushikesh Lande	43	43	40	43	49	PASS	0		
28	Sanket Bhajgoware	39	42	41	29	45	FAIL	2		
29	Saurabh Shambharkar	58	45	52	40	63	PASS	0		
30	Shobhit Bisen	40	48	56	43	65	PASS	0		
	Shubham Bhiwapure						TOTAL			
	No. of students due appeared	30	30	30	30	30	30			
	No. of students Passed	26	29	29	31	31	29			
	No. of students Failed	7	4	4	2	2	1			
	Result %	86.7%	96.7%	96.7%	103.3%	103.3%	98.8%			
		1	ı	ı		1	1			

	MRE	CCN	WMC	DIP	CVD
No of Students Score less than 50% (40 TO 49)	11	16	8	2	8
No of Students Score 50% - 60% (50 TO 60)	4	4	5	2	10
No of Students Score 61% - 75% (61 TO 75)	2	0	6	3	10
No of Students Score Above 75% (Above 75)	0	0	1	0	0



	MRE	CCN	WMC	DIP	CVD
No of Students Score less than 50% (40 TO 49)	36.67%	53.33%	26.67%	6.67%	26.67%
No of Students Score 50% - 60% (50 TO 60)	13.33%	13.33%	16.67%	6.67%	33.33%
No of Students Score 61% - 75% (61 TO 75)	6.67%	0.00%	20.00%	10.00%	33.33%
No of Students Score Above 75%	0.00%	0.00%	3.33%	0.00%	0.00%

#### Subject wise percentage of students per percentage score band



Criteria	MRE	CCN	WMC	DIP	CVD
No of student failed by 1 Mark	1	0	0	0	0
No of student failed by 1 Mark	0	0	0	0	0
No of student failed by 3 Mark	0	0	1	0	0
No of student failed by 4 Mark	1	0	0	0	0
No of student failed by 5 Mark	0	0	0	0	0

S.No.	Name of the Subject	Name of the Teachers	



Dahegaon, Kalmeshwar Road, Nagpur – 441501. Phone No. 07118-661400

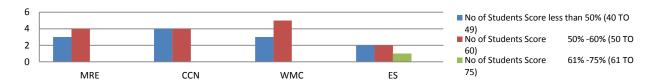
# Department of Electronics & Telecommunication Engineering Session 2022-23 Result Analysis

## Semester - VIII th sem

Sr. No.	Student Name	MRE	CCN	WMC	ES	CVD	Result Pass/Fail	No. of Subjects failed in
1	ADIBA SADAF MOHD AZHAR AQEEL	59	58	51	47	51	PASS	0
2	BHAVIKA RAJENDRA TANDEKAR	49	44	50	40	49	PASS	0
3	DARSHANA PURUSHOTTAM VAIDYA	55	53	54	51	64	PASS	0
4	NILIMA GAJANAN JARAD	54	57	55	61	58	PASS	0
5	POOJA NILKANTHARAO SAYAM	51	47	47	36	45	FAIL	1
6	POONAM OMKAR BARGAT	46	42	46	41	40	PASS	0
7	PRADNYA RAJU MADANKAR	49	51	52	35	32	FAIL	2
8	RAFAT TASNEEM MOHAMMAD RIYAZ	19	19	19	18	19	FAIL	5
9	SHIFA TAHA MOHAMMAD ZAFAR	36	40	44	30	27	FAIL	3
10	PRATIK PUNDLIK MOYAJE	33	19	19	18	29	FAIL	5
11	RAJKAMAL DAMODHAR BAGDE	19	18	18	19	18	FAIL	5
12	VAIBHAV GAJENDRA GIRADKAR	23	28	18	26	20	FAIL	5
							TOTAL	
	No. of students due appeared	12	12	12	12	12	12	
	No. of students Passed	7	7	8	4	5	5	
	No. of students Failed	5	5	4	8	7	7	
	Result %	58.3%	58.3%	66.7%	33.3%	41.7%	33.3%	

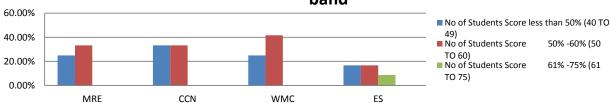
	MRE	CCN	WMC	ES	CVD
No of Students Score less than 50% (40 TO 49)	3	4	3	2	3
No of Students Score 50% - 60% (50 TO 60)	4	4	5	2	1
No of Students Score 61% - 75% (61 TO 75)	0	0	0	1	1
No of Students Score Above 75% (Above 75)	0	0	0	0	0

#### **Number of students Vs Percentage Score**



	MRE	CCN	WMC	ES	CVD
No of Students Score less than 50% (40 TO 49)	25.00%	33.33%	25.00%	16.67%	25.00%
No of Students Score 50% - 60% (50 TO 60)	33.33%	33.33%	41.67%	16.67%	8.33%
No of Students Score 61% - 75% (61 TO 75)	0.00%	0.00%	0.00%	8.33%	8.33%
No of Students Score Above 75% (Above 75)	0.00%	0.00%	0.00%	0.00%	0.00%

# Subject wise percentage of students per percentage score band



Criteria	MRE	CCN	WMC	ES	CVD
No of student failed by 1 Mark	0	0	0	0	0
No of student failed by 2 Mark	0	0	0	0	0
No of student failed by 3 Mark	0	0	0	0	0
No of student failed by 4 Mark	1	0	0	1	0
No of student failed by 5 Mark	0	0	0	1	0

S.No.	Name of the Subject	Name of the Teachers	
1	MRE	Prof. Minakshi Dhage	
2	CCN	Prof. Rajesh Mate	
3	WMC	Prof. Sandip Buradkar	
4	ES	Prof. Soniya Milmile	
5	CVD	Dr. Sushama Telrandhe	

Class Teacher I/C Result Analysis HOD (ETC)